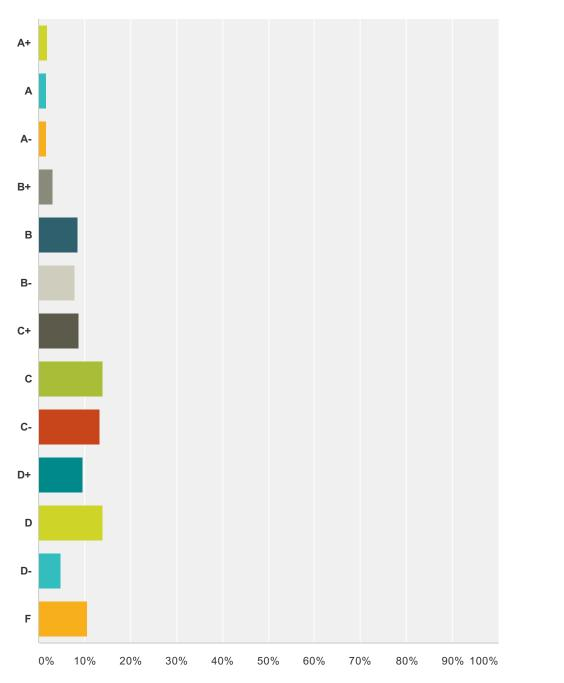
## Q1 Based on your past few months commuting, how would you grade Metro-North?

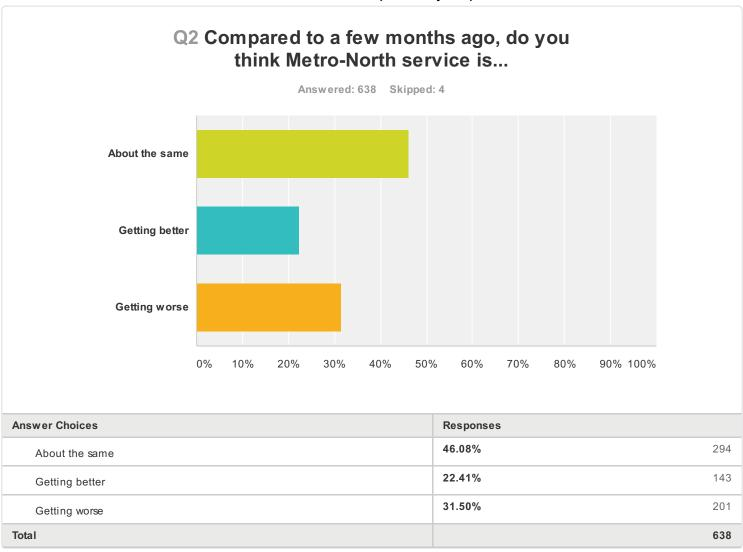
Answered: 635 Skipped: 7

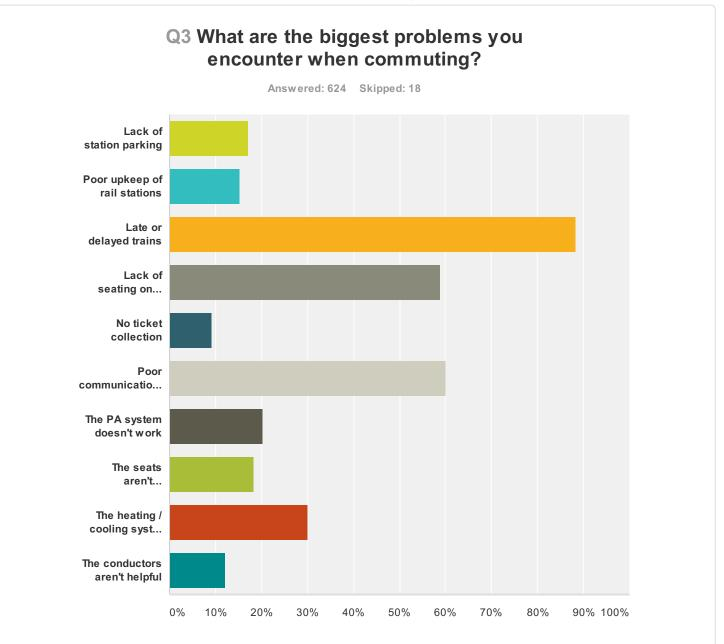


| Answer Choices | Responses       |   |
|----------------|-----------------|---|
| A+             | <b>1.89%</b> 12 | 2 |
| Α              | <b>1.57%</b> 10 | С |
| A-             | <b>1.57%</b> 10 | C |
| B+             | <b>3.15%</b> 20 | С |

| Commuter | Action | Group | Survey | / - A | nril 2014 |
|----------|--------|-------|--------|-------|-----------|
| Commuter | Action | Oroup | Ourve  | y - A | piii 2014 |

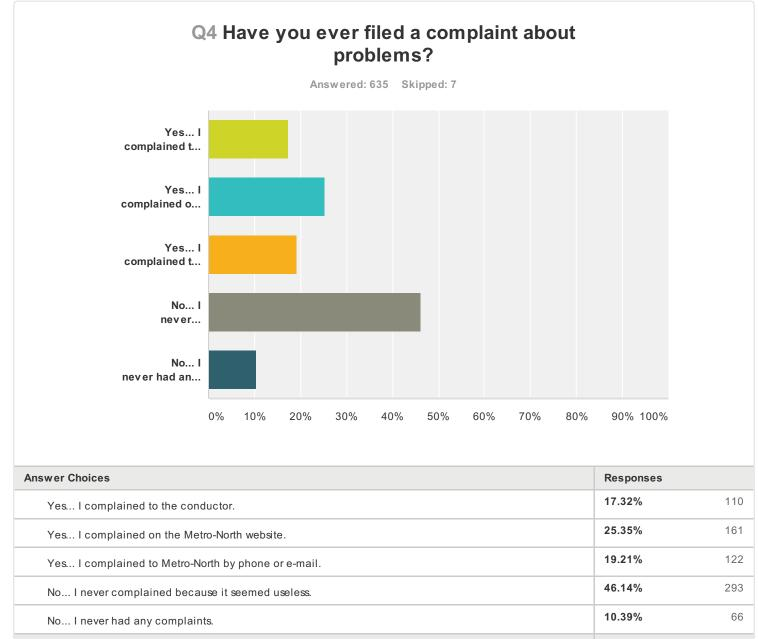
| В     | 8.66%  | 55  |  |  |
|-------|--------|-----|--|--|
| B-    | 7.87%  | 50  |  |  |
| C+    | 8.82%  | 56  |  |  |
| С     | 14.02% | 89  |  |  |
| C-    | 13.39% | 85  |  |  |
| D+    | 9.61%  | 61  |  |  |
| D     | 14.02% | 89  |  |  |
| D-    | 4.72%  | 30  |  |  |
| F     | 10.71% | 68  |  |  |
| Total |        | 635 |  |  |



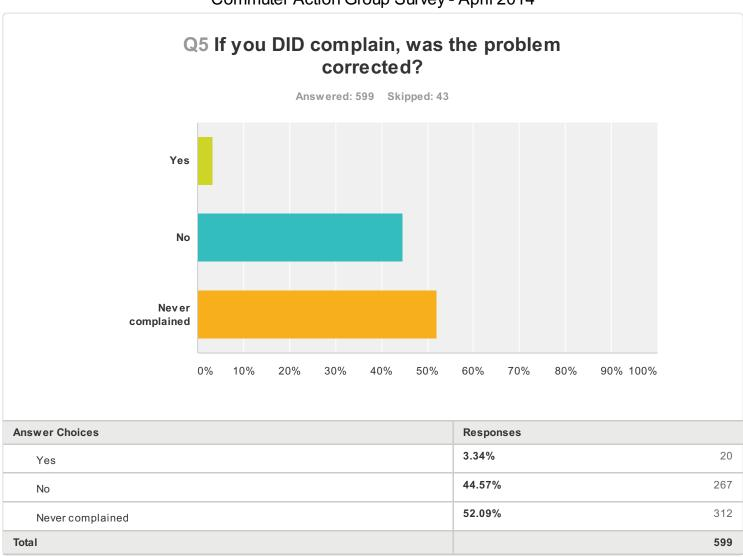


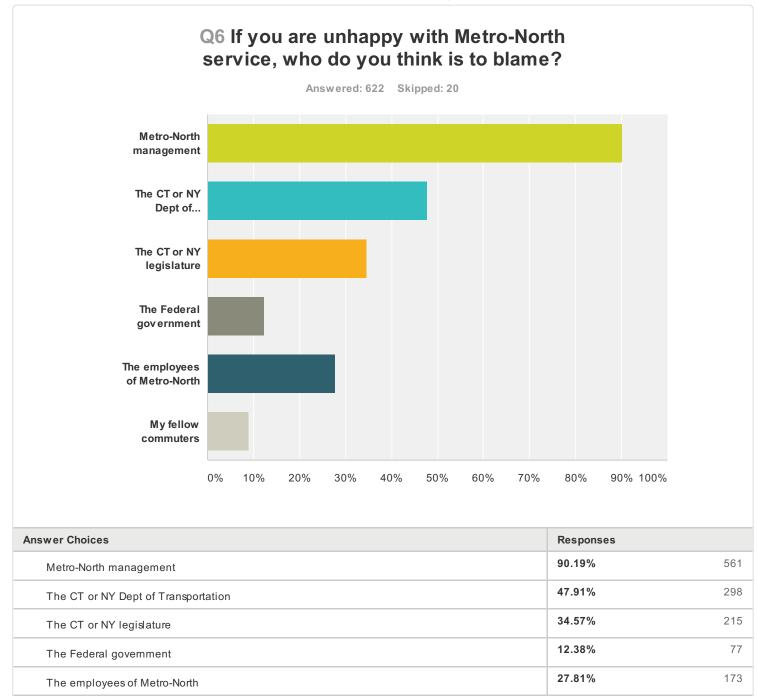
| swer Choices                                  | Responses |     |
|---|-----------|-----|
| Lack of station parking                       | 17.15%    | 107 |
| Poor upkeep of rail stations                  | 15.22%    | 95  |
| Late or delayed trains                        | 88.30%    | 551 |
| Lack of seating on trains                     | 58.97%    | 368 |
| No ticket collection                          | 9.13%     | 57  |
| Poor communications during delays             | 60.10%    | 375 |
| The PA system doesn't work                    | 20.19%    | 126 |
| The seats aren't comfortable                  | 18.43%    | 115 |
| The heating / cooling system is uncomfortable | 30.13%    | 188 |
| The conductors aren't helpful                 | 12.18%    | 76  |





Total Respondents: 635



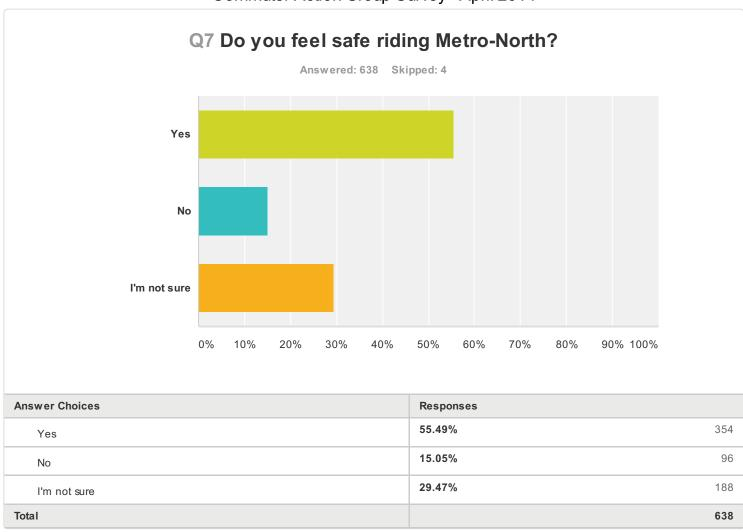


My fellow commuters

Total Respondents: 622

9.00%

56



## Commuter Action Group Survey - April 2014

## **Q8 Any additional comments?**

Answered: 267 Skipped: 375